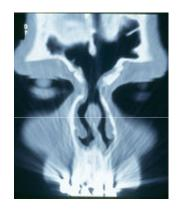
## Endoscopic removal of frontal sinus osteoma

#### **Preoperative CT**



#### **Postoperative CT, endoscopy**

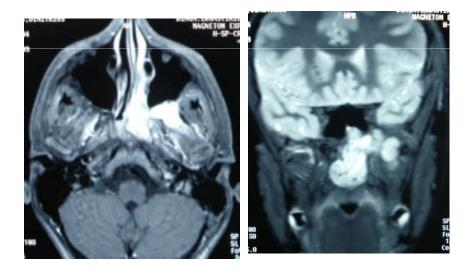




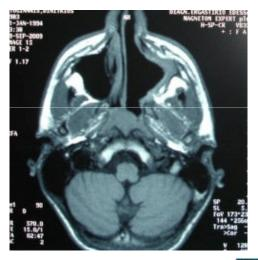


### Endoscopic removal of juvenile angiofibroma

#### **Preoperative MRI**



### **Postoperative MRI**





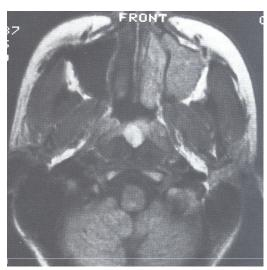
# Video endoscopic removal angiofibroma



## Adenocarcinoma – medial maxillectomy

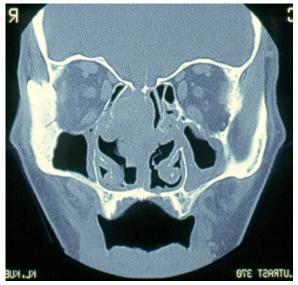


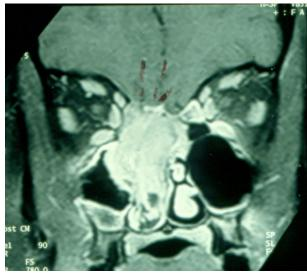


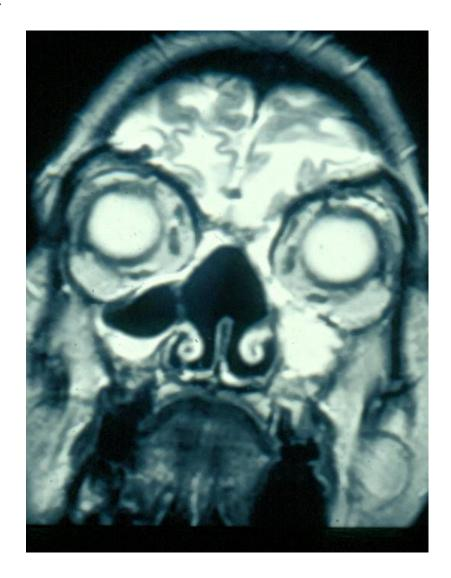




# Olfactory neuroblastoma







## Traumatic skull base defect

Patient, CT preoperative Video



